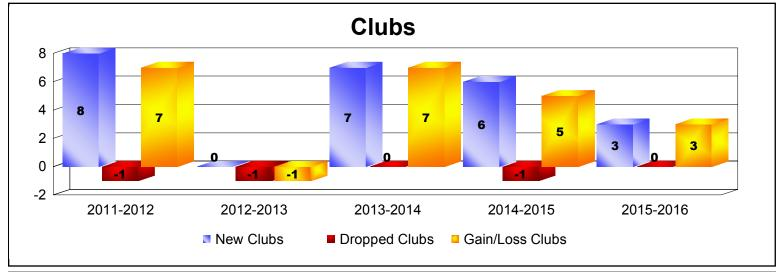
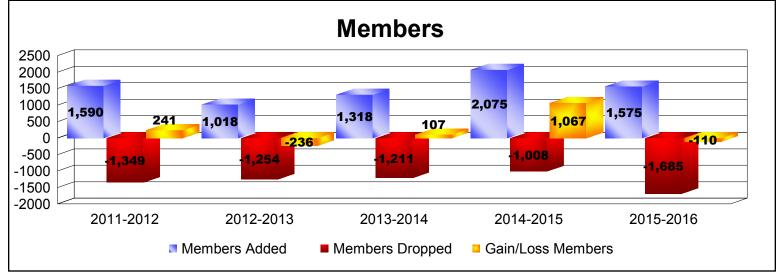
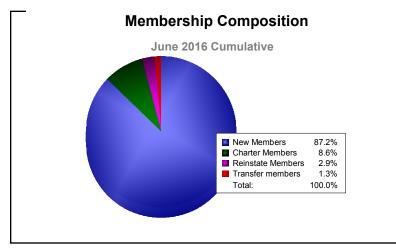
District 355 A

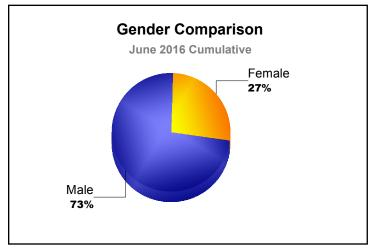
As of June 2016 Cumulative

Year	New Clubs	Dropped Clubs	Gain/ Loss Clubs	New Members	Charter Members	Reinstate Members	Transfer Members	Total Member Added	Total Members Dropped	Gain/ Loss Members
2011-2012	8	-1	7	1203	326	28	33	1590	-1349	241
2012-2013	0	-1	-1	964	3	35	16	1018	-1254	-236
2013-2014	7	0	7	986	276	40	16	1318	-1211	107
2014-2015	6	-1	5	1772	238	37	28	2075	-1008	1067
2015-2016	3	0	3	1373	135	46	21	1575	-1685	-110
Average	5	-1	4	1260	196	37	23	1515	-1301	214









MBR0065 Page 1 of 1 9/15/2016 10:43:59AM